

## Paediatric Respiratory Pathogen Report Week 28, 11<sup>th</sup> July – 17<sup>th</sup> July 2022

- Influenza cases and proportion positive in paediatric patients decreased this week, however remain at levels higher than normally seen at this time of year.
- PathWest detected 75 paediatric influenza A cases this week. Of those assigned a subtype, 93% were influenza A/H3.
- The most common respiratory virus detected in paediatric patients this week was SARS-CoV-2, with 209 cases.
- There were 21 paediatric cases of RSV this week.

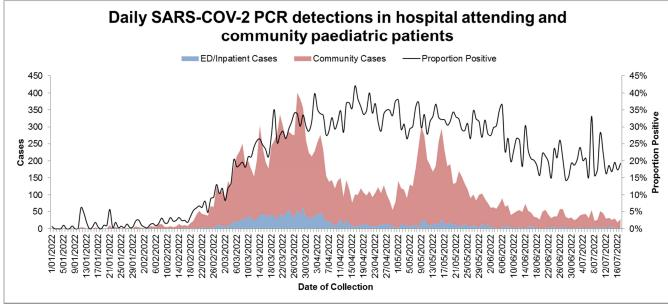


Figure 1: Daily SARS-CoV-2 detections in hospital attending patients and community paediatric patients. Data is for PCR samples tested by PathWest only.

SARS-COV-2 PCR proportion positive in paediatric patients remains high.

Data is representative of all patients attending a hospital (public or private) in Western Australia, for which a respiratory sample was collected and tested at a PathWest laboratory.

PathWest Paediatric Respiratory Pathogen Report 20/07/2022

Page 1 of 5



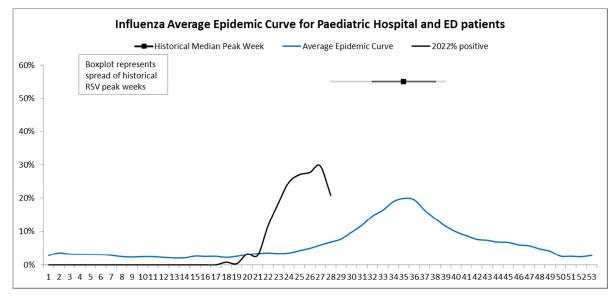
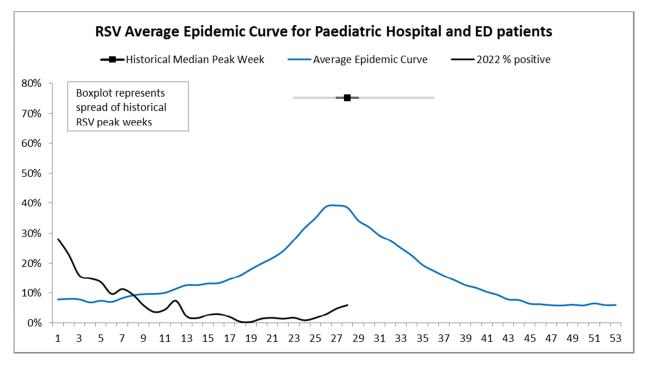


Figure 2: The current season plotted against the Paediatric Influenza Average Epidemic Curve. The average epidemic curve was constructed by averaging all seasons measured at PathWest QE2 from 2007-2019. Data represents all WA hospitalised and ED paediatric patients tested by PathWest.

Influenza proportion positive (21%) decreased, however remained higher than levels historically observed at this time of year.



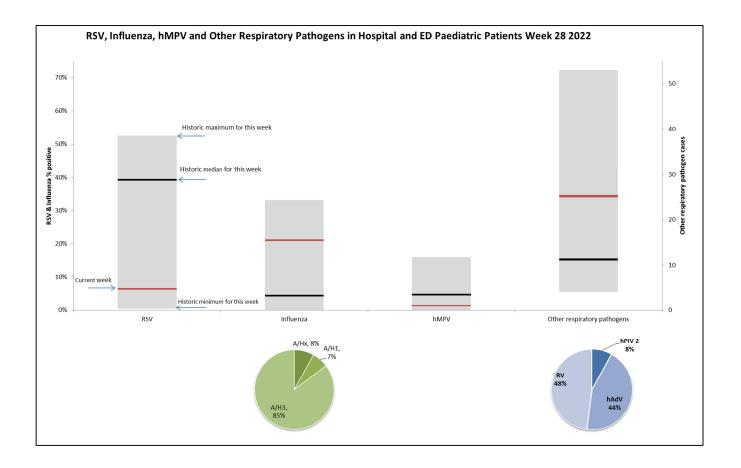
**Figure 3**: The current season plotted against the Paediatric RSV Average Epidemic Curve. The average epidemic curve was constructed by averaging all seasons measured at PathWest QE2 from 2007-2019. Data represents all WA hospitalised and ED paediatric patients tested by PathWest.

## RSV proportion positive (6.2%) remains below levels historically observed at this time of year.

Data is representative of all patients attending a hospital (public or private) in Western Australia, for which a respiratory sample was collected and tested at a PathWest laboratory.

PathWest Paediatric Respiratory Pathogen Report 20/07/2022





**Figure 4**: Proportion positive (RSV & influenza) or cases (other respiratory pathogens) for the current week (red line) plotted against the historic range (grey box) and median (black line) for this week. Pie charts represent the breakdown of influenza subtypes and the count of other respiratory pathogens. Data represents hospitalised and ED paediatric patients tested by PathWest. Historic data is for years 2007-2019. Please note: Due to the escalation of rapid PCR testing, the number influenza and RSV positive samples which do not receive a subtyping test has increased.

Influenza proportion positive (21%) was higher than the historic median (4.2%). RSV proportion positive (6.2%) was lower than the historic median (39.0%) for this week. Other respiratory virus detections were higher than the historic median for this week. These detections were predominantly rhinovirus and adenovirus. Testing for rhinovirus and adenovirus is currently higher than it has been in previous years.

Data is representative of all patients attending a hospital (public or private) in Western Australia, for which a respiratory sample was collected and tested at a PathWest laboratory.



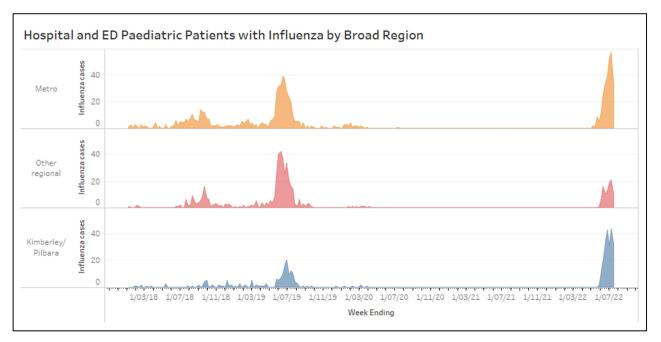


Figure 5: Hospital attending paediatric patients with influenza in Perth metropolitan region, in both Kimberley and Pilbara combined and in the remaining regions combined.

There were 75 paediatric cases of influenza this week, 33 were from the Metro area, 26 were from the Pilbara, 6 from the Kimberley, 6 from the Southwest, 2 from the Midwest, and 1 from each of the Wheatbelt and Great Southern.

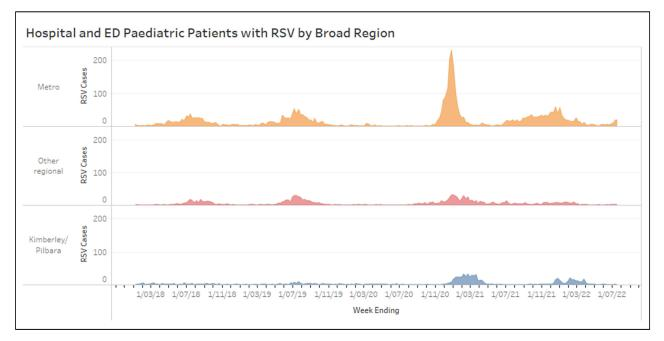


Figure 6: Hospital attending paediatric patients with RSV in Perth metropolitan region, in both Kimberley and Pilbara combined and in the remaining regions combined.

There were 21 paediatric cases of RSV this week, 20 were from the Metro area and 1 from the Southwest.

Data is representative of all patients attending a hospital (public or private) in Western Australia, for which a respiratory sample was collected and tested at a PathWest laboratory.

PathWest Paediatric Respiratory Pathogen Report 20/07/2022



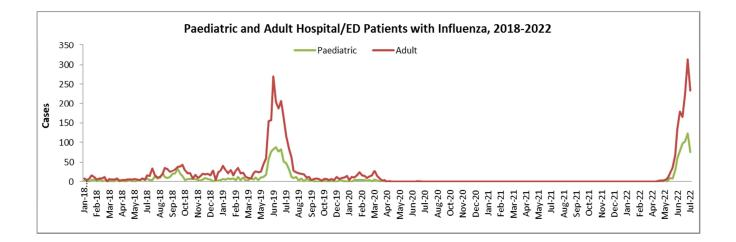
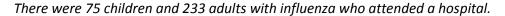


Figure 7: Paediatric and adult hospital attending patients with influenza, 2018-2022.



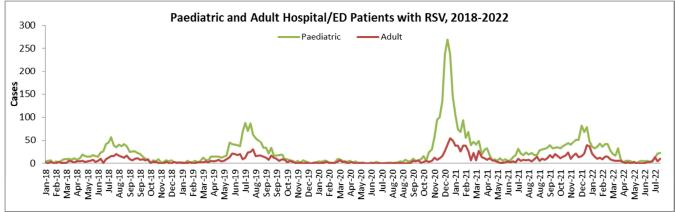


Figure 8: Paediatric and adult hospital attending patients with RSV, 2018-2022.

There were 21 children and 10 adults with RSV who attended a hospital.

Data is representative of all patients attending a hospital (public or private) in Western Australia, for which a respiratory sample was collected and tested at a PathWest laboratory.

PathWest Paediatric Respiratory Pathogen Report 20/07/2022