

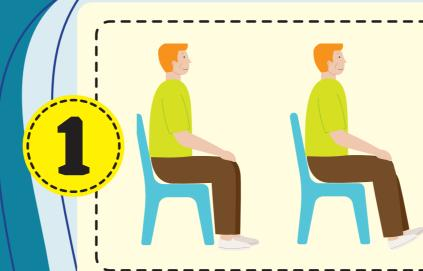
Government of Western Australia Department of **Health**



These simple exercises can improve your strength and movement.


These can be done whenever you are sitting on a chair. Try to complete these daily.


For every exercise try to sit upright in your chair and have your feet flat on the floor.



Heel raises Slowly lift your heels and lower them. Repeat 10 times.

Make sure the chair is sturdy. Wear supportive shoes. Slight soreness the day after exercise is normal. If you have concerns speak to your GP or medical professional.





Knee straightening Straighten your knee and pull your toes towards you. Hold for 5 seconds then slowly return to the start. Repeat 10 times on each leg.



Seated ceiling punches Make a fist on both hands. Start at your shoulders and punch one arm upwards into the air, then the other. Repeat 20 times alternating arms.

Seated marching Lift your feet off the floor one at a time. Repeat 20 times alternating legs.

Seated forward punches

Make a fist on both hands. Start at chest height and punch one arm forward, then the other. Repeat 20 times alternating arms.